

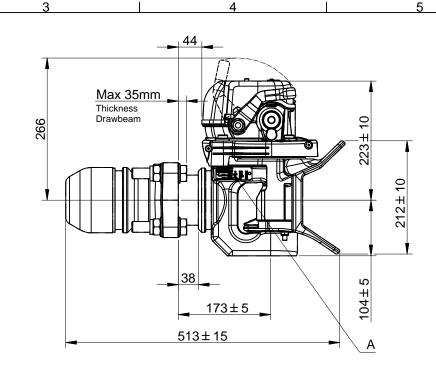
2

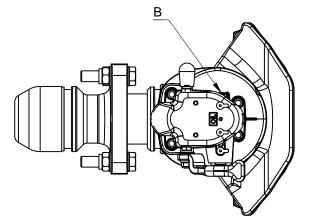
В

С

D

1





3

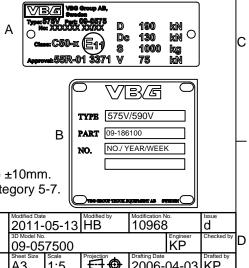
**EXTERNAL DISTRIBUTION** 

6

Α

В

С



Note: Measures for information only. Tolerance ±10mm. Note: Mounting dimensions ISO 3584:2001 Category 5-7.

## Modified Date 2011-05-13 HB 3D Model No. 09-057500 **VBG GROUP** Projection Drafting Date Drafted by 2006-04-03 KP Sheet Size 1:5 Coupling VBG 575V Bage Drawing No. P 09-057500 (F) INFO Koppling VBG 575V This drawing is the property of VBG Group AB and is protected in accordence with prevailing law. Changes must be made in CAD-program, this concerns both 2D & 3D 5 4 6